

Stormwater Protection | Power Washing

When stormwater flows across parking lots and streets, it picks up pollutants and enters storm drains on streets and in parking lots. Pollutants entering these drains flow untreated to local waterways. Power washing operations can contaminate stormwater runoff with sediment, detergents, oils, trash, and toxic chemicals.

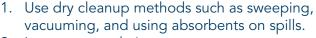


Outdoor Power Washing Procedures







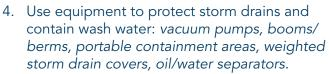


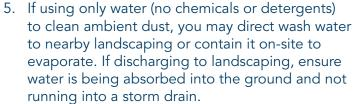
- 2. Locate storm drains.
- 3. Determine where water will pool for collection.





During power washing









After power washing

6. Once wash water is collected, dispose of it properly. Collected wash water may be disposed of into a sanitary sewer drain at the job site (with permission) or at the contractor's place of business.

Spills and Leaks





- Maintain cleaning equipment (tanks, hoses, and fittings) to prevent wastewater leaks.
- Securely store all materials and equipment in vehicles during transport.
- Use dry cleanup methods (sweeping, absorbents) to clean up spills immediately.
- If a spill reaches the storm drain system, notify your municipality.